

PFI 2023 Annual Conference 08 June 2023

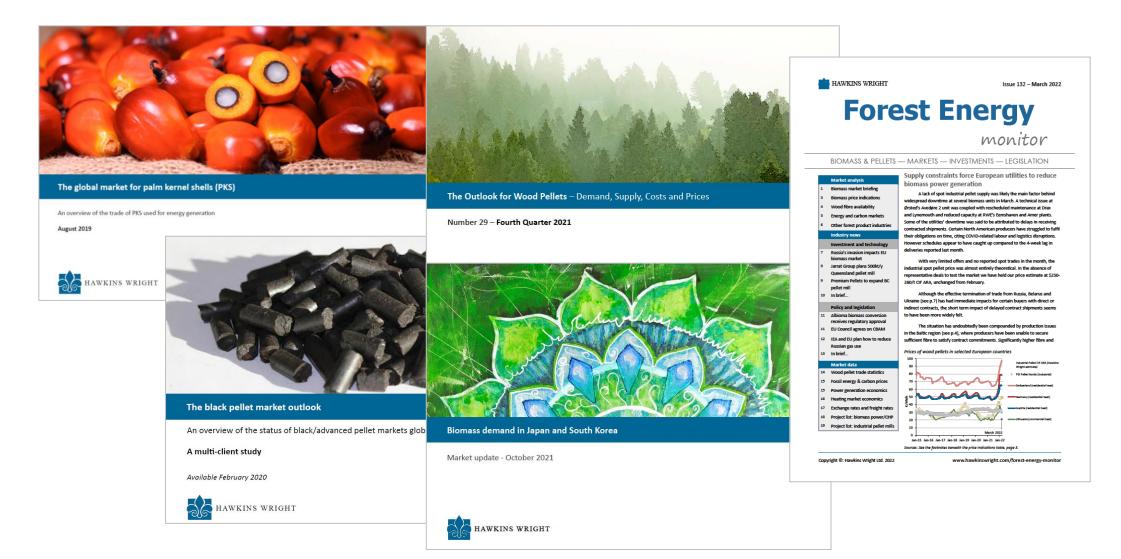
Gilles Gauthier, Manager



Hawkins Wright

Consultants to the global pulp, paper & biomass industries













Bioenergy Team

60+ years (cumulated) of experience at your service

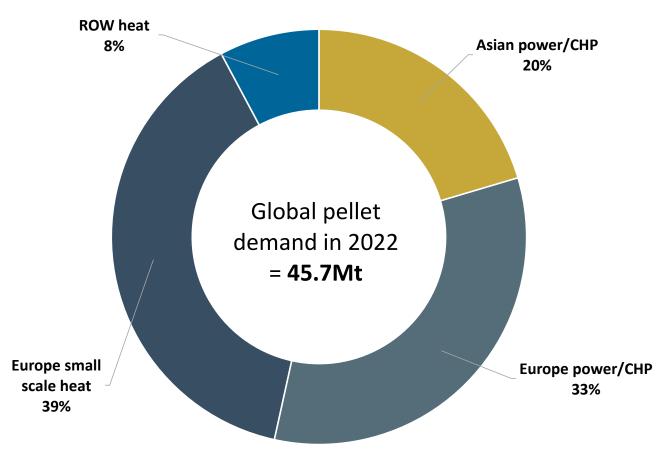
European wood pellet demand

GLOBAL PELLET DEMAND

Europe heating demand exceeded industrial demand



Global demand breakdown in 2022



Source: Hawkins Wright

2022

- European heating sector accounts for nearly
 40% of global pellet use
- European heating pellet demand exceeded industrial pellet demand for the first time since 2018

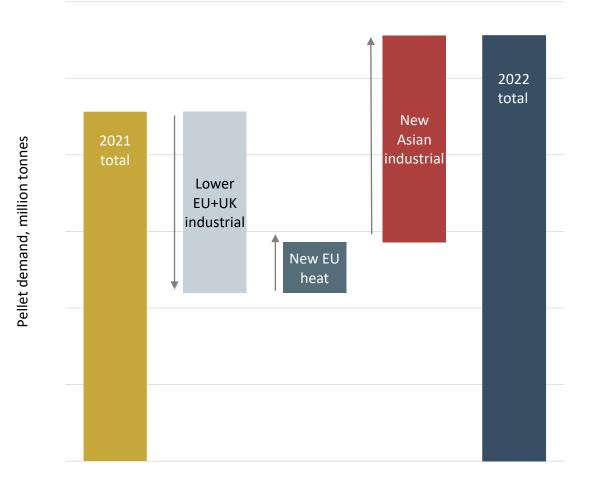
Hawkins Wright, June 2023

GLOBAL PELLET DEMAND

Changes in global demand in 2022 and 2023



Summary of global pellet demand changes in 2022



Source: Hawkins Wright

2022

- European industrial pellets demand 2022: significant demand destruction
- European heating pellets demand 2022: increase but lower than anticipated
- Asian industrial pellets demand 2022: strong increase
- Global wood pellets demand growth (22 vs 21): +4%

(lowest rate since Hawkins Wright records began)

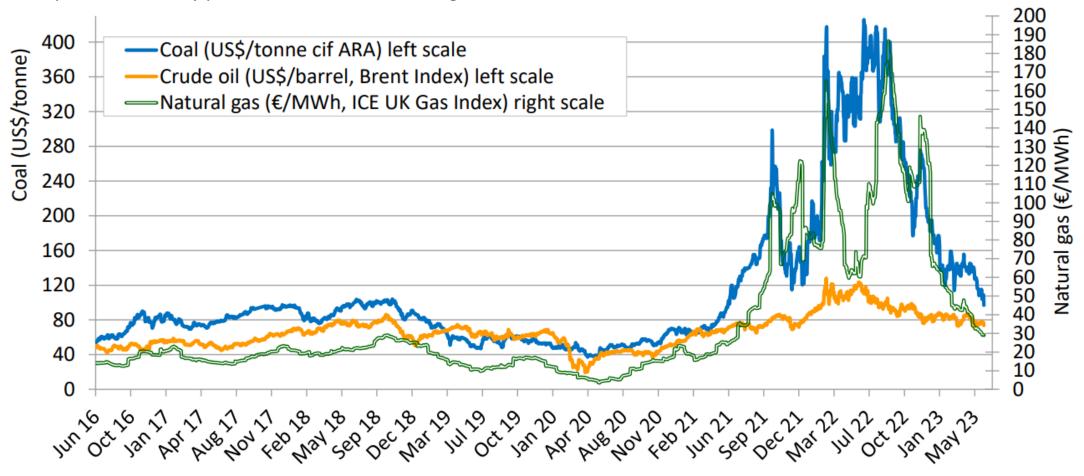
2023

 Important reduction of industrial and moderate reduction heating demand forecast for 2023

ENERGY MARKET CONTEXT



European commodity prices - oil, coal and natural gas

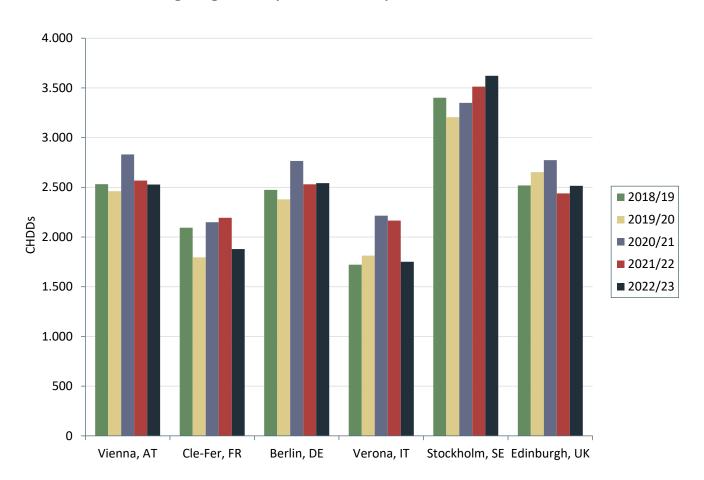


Source: EEX, IHS and ICE

HEAT DEMAND



Cumulative heating degree days in Oct-May 2018-2023



- Abnormal mild weather
- October was the warmest on record
- Cold snaps at the end of the heating season

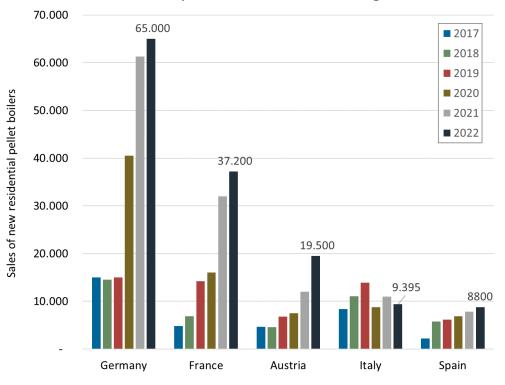
Source: MDA EarthSat

EUROPEAN RESIDENTIAL DEMAND

Heating appliances sales



Sales of residential pellet boilers in leading countries

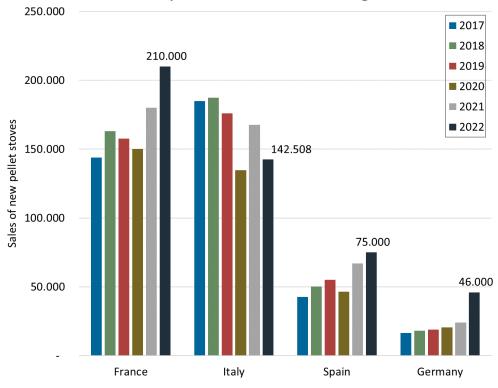


Source: Bioenergy Europe, Hawkins Wright

Sales of pellet stoves/boilers in Europe

- 2022 H1 records sales
- 2022 H2 sales strong decrease (even more for stoves)

Sales of residential pellet boilers in leading countries

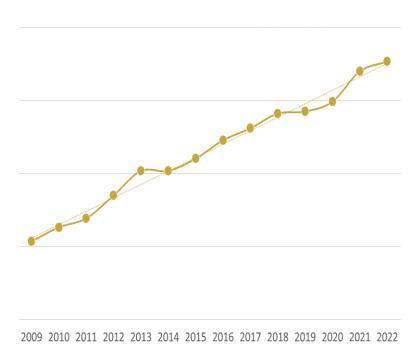


Source: Bioenergy Europe, Hawkins Wright

EUROPEAN RESIDENTIAL DEMAND



European heating pellet demand 2009-2022



Source: Hawkins Wright

2022-2023 heating season

- <u>First</u>, low demand (low HDD, high pellet price, etc.)
- -> 2022 demand for heating revised downward

<u>Then</u>, rebound in heating sales in late Q1 2023 (cold waves, lower price, low stock, etc.)

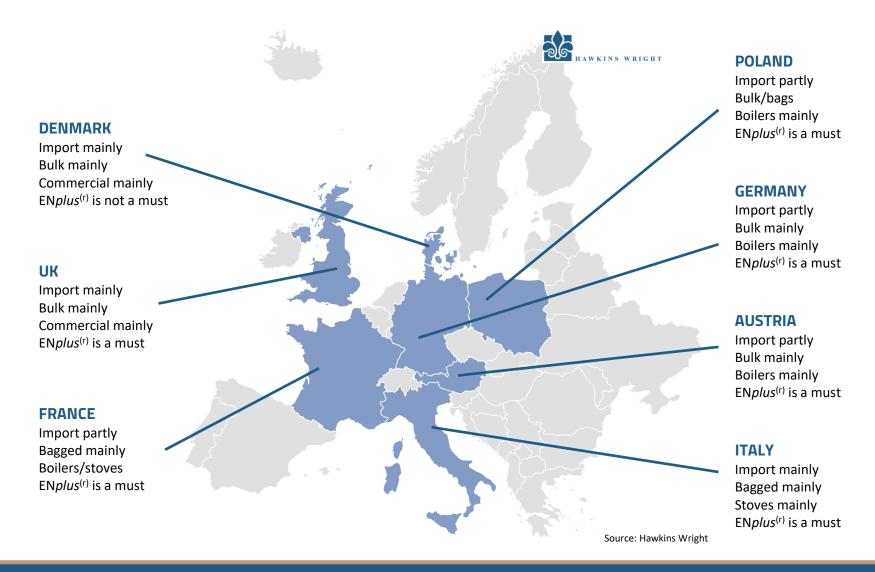
2023-2024 heating season

- Unusual sales pattern
- Moderate pellet sales because of stronger price sensitivity/less panic buying
- Heating appliances sales recovery is unsure
- End users' trust in pellet is unsure

BIGGEST HEATING IMPORTING COUNTRIES



Top European heating importing countries Europe January-December 2022

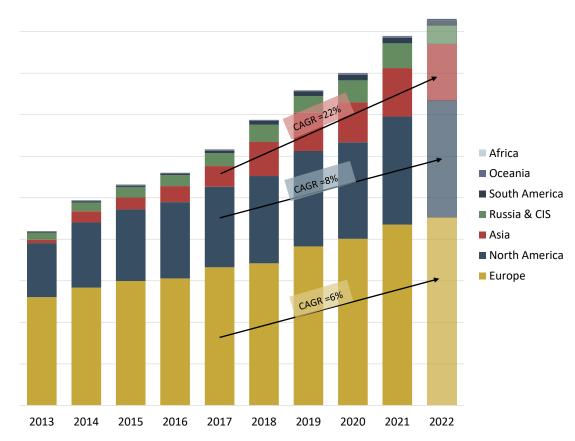


Pellet supply

GLOBAL PELLET PRODUCTION



Global wood pellet production 2013-2022



Source: Outlook for wood pellets Q1 2023, Hawkins Wright

2022 Production (vs 2021)

- Europe: contraction in the Baltics and uncertainty for Russia
- Asia: +16% mostly due to Vietnam
- N. America: +13%, mostly due to US

2023 Production

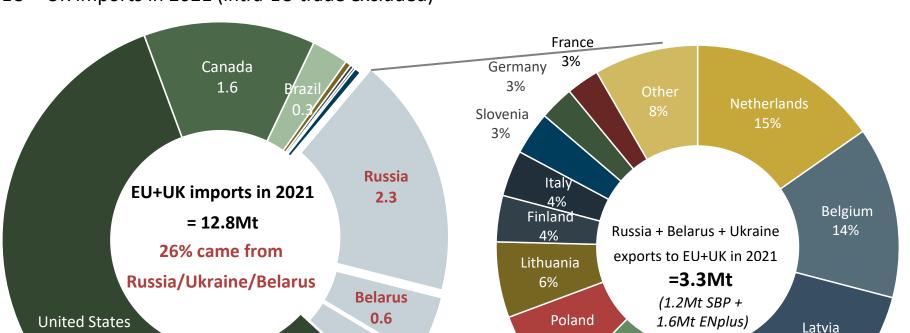
- Europe:
 - Early 2023: producers curbed production early 2023 due to low demand
 - Now: inability of many (heating pellets) producers to build stock due to unusual demand
 - Some Baltic producers attempt to partly switch to heating pellets

Hawkins Wright, June 2023

PELLET SUPPLY TO EUROPE

Russia and Belarus sanctions

EU + UK imports in 2021 (intra-EU trade excluded)



Ukraine

0.4

7%

Denmark

10%



- Strong dependance on extra-European import (even more since Russian, Belarussian, Ukrainian supply stop)
- Attempts to export Russian pellets via Turkey and elsewhere
- An additional 4.3Mt came from the Baltic States, some of which used Russian/Belarussian fibre.

Sources: Eurostat, Global Trade Tracker, SBP, Enplus Note: Data excludes intra-EU trade

United

Kingdom

11%

12%

7.4

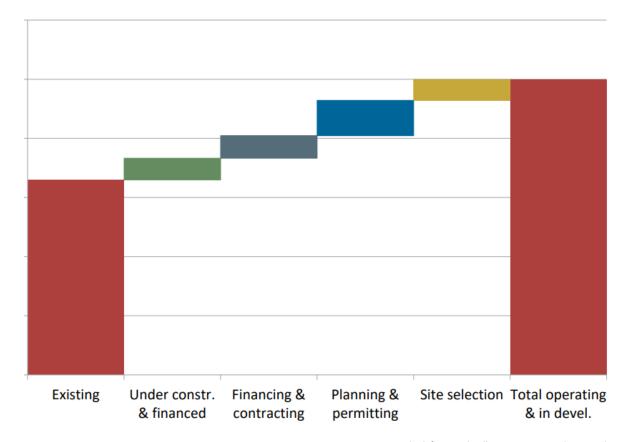
GLOBAL PELLET SUPPLY EXPANSION



Growth in pellet supply has not kept pace with demand

- Industrial wood pellet projects: slowdown in progression due to lack of off-take contracts (Europe and Asia)
- Heating wood pellet projects: less reliant on offtake contracts, growth to expect both from Europe and possibly South America.

Operational and under development pellet capacity by status, Q1 2023



Source: Outlook for wood pellets Q1 2023, Hawkins Wright

EUROPEAN HEATING PELLET SUPPLY

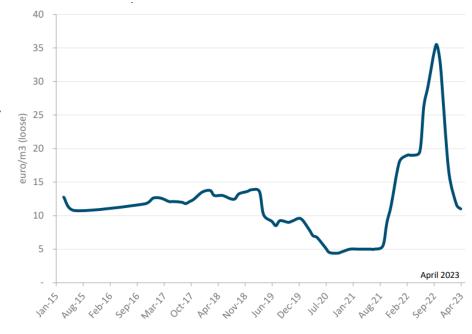
Characteristics



European heating pellet producers

- Total number of European pellet mills (Russia and CIS excl.): 497
- Average capacity: 43.5kt (great heterogeneity in size)
- Raw material: mostly sawmilling residues
- Integration in a sawmill: not always
- Certification: ENplus is strong
- Production costs: raw material and production costs can be challenging
- Contracts: less reliant on long-term offtake contracts than industrial producer
- Many similar characteristics with US heating pellet producers

German sawdust price



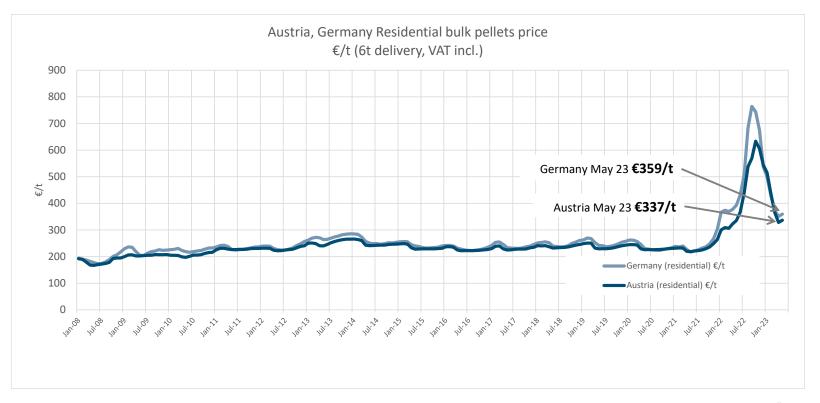
Source: EUWID

Pellet prices

HEATING SPOT PRICE



Heating pellet retail prices, EUR/t



Source: DEPI, ProPellets

- The mild winter and reduced consumption from end-users dried up buying appetite in Q1 2023.
- In March low offers from some central European producers triggered some buying interest.
- Offers raised since March.
- Buyers' interest remains rather high despite the heating season having ended



www.hawkinswright.com (Belgian office) gilles.gauthier@hawkinswright.com +32491992206